# CemiFace: Center-based Semi-hard Synthetic Face Generation for Face Recognition

Zhonglin Sun · Siyang Song · Ioannis Patras · Georgios Tzimiropoulos

Queen Mary University of London

University of Exeter

- Challenge for FR:
  - Privacy & License issue : Should obtain user consent [1]
  - Dataset such as MS1M is recalled by the creators

- > Training challenge:
  - Performance degradation: Lack discriminative samples

[1] Protection Regulation. Regulation (eu) 2016/679 of the european parliament and of the council. Regulation (eu), 679:2016, 2016.

- Previous work--Fixed Pattern(DigiFace):
  - Figure: from their paper
  - Lack age/make-up variation, etc

Randomize
Color
Density
Thickness




























#### Previous work

Invalid Style Transfering (DCFace)

**DCFace** 








## Thinking:

- What kinds of images make
  - ✓ Age
  - ✓ Pose
  - ✓ Other factors....?



- We consider a unified way
  - > similarity to the identity center

#### 1. Contribution:

- > Finding:
  - FR model performance is affected by different levels of similarity
- Diffusion-based model
  - similarity condition: **m**
  - Loss for distangling similarity :  $L_{SimMat}$
- Use unlabelled data for training--Data Efficient
- > SOTA

## 3. How semi-hard samples works

## > Tony experiment:

split CASIA-WebFace into 5 similairty groups

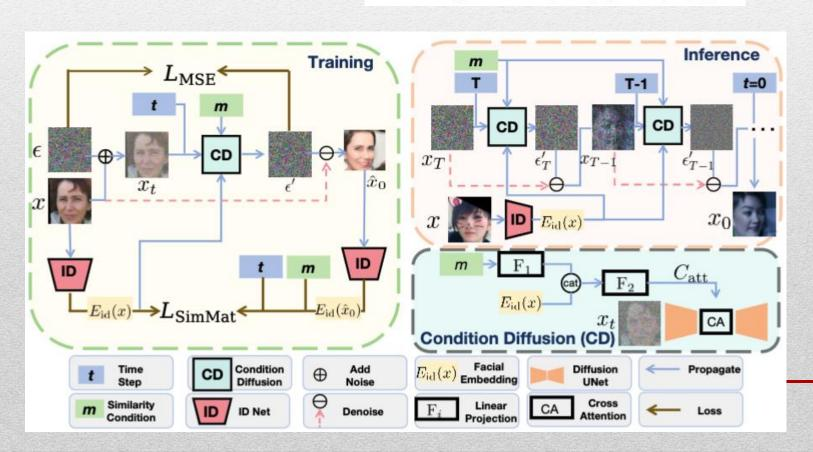


Avg Sim	average largest sim	average lowest sim	AVG	
0.85	0.887	0.831	89.48	
0.81	0.831	0.794	91.01	
0.76	0.794	0.747	91.78	
0.70	0.747	0.676	91.55	
0.53	0.767	0.277	82.36	

### 4. Hard Sample Mining--> Hard Sample Generation

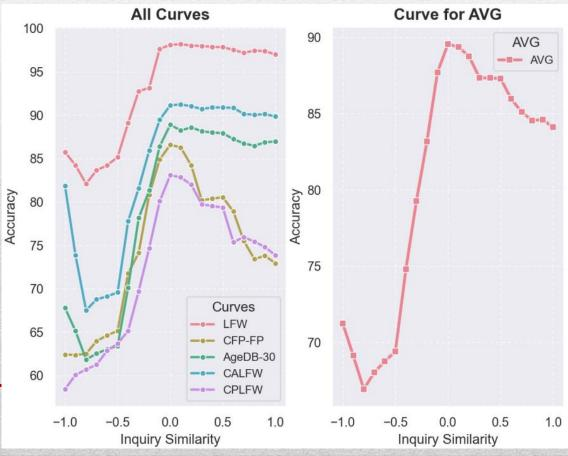
- Method: Conditional Diffusion models
- similarity condition: m
- similarity matching loss:

$$L_{\mathbf{sim}} = ||\mathbf{m} - \sin(E_{\mathbf{id}}(\mathbf{x}), E_{\mathbf{id}}(\hat{\mathbf{x}}_0))||_2$$



### 4. Hard Sample Mining--> Hard Sample Generation

- Appropriate Similarity
- Training m:
  - range from [-1,1] with interval 0.02
- Generation m:
  - mid-level similarity



## 5. SOTA Comparison

- † are the results reproduced by our settings
- Reduce the error by half

Method	Data Volume	LFW	CFP-FP	AgeDB	CALFW	CPLFW	AVG	GtR
CASIA-WebFace (AdaFace)	0.49M	99.42	96.56	94.08	93.32	89.73	94.62	-
CASIA-WebFace (CosFace)†	0.49M	99.3	94.87	94.35	93.15	89.65	94.26	0
SynFace	l	91.93	75.03	61.63	74.73	70.43	74.75	19.51
DigiFace		95.4	87.40	76.97	78.62	78.87	83.45	10.81
IDiff-Face	0.5M	98.00	85.47	86.43	90.65	80.45	88.20	6.06
DCFace		98.55	85.33	89.70	91.60	82.62	89.56	4.70
DCFace†		98.33	87.7	90.01	91.61	83.26	90.18	4.08
CemiFace, ours		99.03	91.06	91.33	92.42	87.65	92.30	1.96
DCFace	l	98.83	88.40	90.45	92.38	84.22	90.86	3.40
DCFace†	1.0M	98.88	89.71	91.25	92.15	85.2	91.44	2.82
CemiFace, ours		99.18	92.75	91.97	93.01	88.42	93.07	1.19
DigiFace	l	96.17	89.81	81.10	82.55	82.23	86.37	7.89
DCFace	1.2M	98.58	88.61	90.97	92.82	85.07	91.21	3.05
DCFace†		99.05	89.8	91.73	92.7	86.05	91.87	2.39
CemiFace, ours		99.22	92.84	92.13	93.03	88.86	93.22	1.04



### 4. Hard Sample Mining--> Hard Sample Generation

### > Important characteristic

sensitive to inquiry data

Inquiry source	sim	LFW	CFP-FP	AgeDB	CALFW	CPLFW	AVG
Random Center	1.0			Not conve	rge		-
Identity Center	1.0	96.80	71.81	86.13	89.52	71.72	83.20
	0.7	97.22	75.03	86.90	89.93	74.47	84.71
	0.5	97.50	78.96	87.12	90.38	77.62	86.32
	0.2	98.17	86.29	89.07	91.40	83.03	89.59
	0.1	98.25	87.30	89.98	91.35	83.23	90.02
	0.0	98.23	87.49	89.53	91.47	83.73	90.09
1-shot DigiFace	0.0	98.28	90.04	89.68	91.23	84.12	90.67
1-shot WebFace	0.0	99.03	91.06	91.33	92.42	87.65	92.30
DCFace	-	98.33	87.7	90.01	91.61	83.26	90.18

pretrained FR model affect the final quality

Method	Pretrained FR	SFR loss	AVG
CASIA-WebFace CASIA-WebFace	-	AdaFace CosFace	94.62 94.26
CemiFace	AdaFace	CosFace	92.30
CemiFace	CosFace	CosFace	92.60

> Issue:

- Model still needs a pretrained FR to provide embedding evaluation
- Still cannot reach real-world dataset results